ZANEEN®

EYES ROUND RECESSED

E10R0107-

base number

Temperature

1.To build a product code in our configurator select the specify button on the base model # product page

2. To build a manual product code on this datasheet choose from the options listed below in blue font and add the suffix to the base model #

GENERAL

| Series: Eyes | |
|----------------------------|--|
| Subseries: Eyes Round | |
| Brand: Side | |
| Division: Exterior | |
| Mounting Type: Recessed | |
| Mounting Location: Ceiling | |
| Subsatagon a Douglight | |

| Subcategory: Downlight | |
|-------------------------------------|--|
| PHYSICAL | |
| Shape: Round | |
| Diameter (mm): 20 | |
| Diameter (in): 13/16 | |
| Depth (mm): 28 | |
| Depth (in): 1 1/8 | |
| Min. Recessing Depth (mm): 33 | |
| Min. Recessing Depth (in): 1 1/16 | |
| Light Distribution: Direct | |
| Weight (kg): 0.02 | |
| Weight (lbs): 0.044 | |
| Gasket: Silicon rubber | |
| Fixture Finish: Chrome | |
| Fixture Material: Aluminum Die Cast | |
| | |

ELECTRICAL

Lamp Type: LED (Zhaga Standard)
Input Wattage (W): 1.2
Total Output Wattage (W): 1
Dimming: Non-Dimming / Phase Dimming (120Vac only) / 0-10V
Dimming
Driver Included: No
Driver Location: Remote
Driver Type: Constant Current - 120 / 277Vac
Driver Class: Class 2
Input Voltage (V): 120 - 277

LED

Number of LEDs: 1 Color Temperature (°K): 3000 / 4000

Constant Current (MA): 350

Max. Delivered Lumen (lm): 58.4 / 64.9

Nominal Lumen (lm): 120 / 125

CRI: >80 CRI

Lamp Life (hrs): 50000


OPTICAL

Optic°: 100°

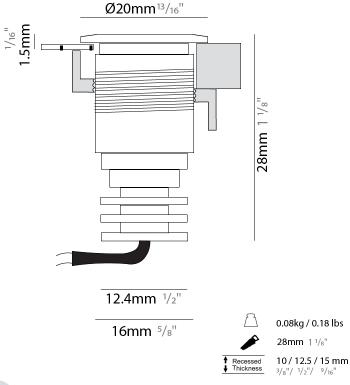
RATINGS AND CERTIFICATIONS

Certified By: Certified for North American Standards

IP rating: IP68









ZANEEN.

EYES ROUND RECESSED

E10R0120-

base number

Temperature

1.To build a product code in our configurator select the specify button on the base model # product page

2. To build a manual product code on this datasheet choose from the options listed below in blue font and add the suffix to the base model #

GENERAL

| Series: Eyes | |
|----------------------------|--|
| Subseries: Eyes Round | |
| Brand: Side | |
| Division: Exterior | |
| Mounting Type: Recessed | |
| Mounting Location: Ceiling | |
| Subcategory: Downlight | |

| Subcategory: Downlight |
|---|
| PHYSICAL |
| Shape: Round |
| Diameter (mm): 20 |
| Diameter (in): 13/16 |
| Height (mm): 28 |
| Height (in): 1 1/8 |
| Min. Recessing Depth (mm): 33 |
| Min. Recessing Depth (in): 1 $\frac{5}{16}$ |
| Light Distribution: Direct |
| Weight (kg): 0.02 |
| Weight (lbs): 0.044 |
| Gasket: Silicon rubber |
| Fixture Finish: Chrome |
| Fixture Material: Aluminum Die Cast |
| |

ELECTRICAL

Lamp Type: LED (Zhaga Standard) Total Output Wattage (W): 1.2 Dimming: 0-10V Dimming / Phase Dimming (120Vac Only) Driver Included: No Driver Location: Remote Driver Type: Constant Current - 120 / 277Vac Input Voltage (V): 120 - 277 Constant Current (MA): 350 Upon Request: (Not included - see components [IP65 or higher

enclosure to be supplied by others]) Remote: 0-10Vdc dimming / Phase dimming @120Vac only / 277Vac

LED

Number of LEDs: 1

Color Temperature (°K): 3000 / 4000 Max. Delivered Lumen (lm): 58.4 / 64.9 Nominal Lumen (lm): 120 / 125 CRI: >80 CRI Lamp Life (hrs): 50000 OPTICAL

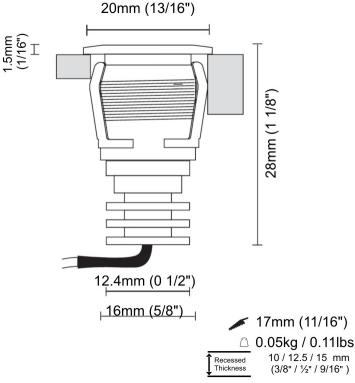
Optic°: 100°

RATINGS AND CERTIFICATIONS

Certified By: Certified for North American Standards IP rating: IP68

PROJECT TYPE SPECIFIER QUANTITY DATE









EYES

COLOR FINISH CHART

| PROJECT | | | |
|-----------|--|--|--|
| TYPE | | | |
| SPECIFIER | | | |
| QUANTITY | | | |
| DATE | | | |

Fixture Finish

Digital: Not all screens are calibrated the same, and therefore, colors will appear differently between screens. **Physical:** When texture is involved, there will be variations in color, character and tone within a product series and between product families.





EYES

| PROJECT | | |
|-----------|--|--|
| TYPE | | |
| SPECIFIER | | |
| QUANTITY | | |
| DATE | | |

LEGEND

| \downarrow | floor-mounted | ¥ | pivotable | * | special LED (upon request) RGB, RGBW, tunable, gold+, meat+, art+, fashion+ |
|---------------|--|----------|--|-----------------|--|
| ラ | wall and ceiling: recessed and surface mounted | S | rotating | 0 | warm dim / natural dimming LED |
| 1 | ceiling-mounted and wall-mounted | Œ | illuminate tilted | 0 | rechargeable battery powered |
| \rightarrow | wall-mounted | I | color of suspension cable | ill neo | fixture with natural vivid LED (upon request) |
| Y | omni-directional light distribution | 1 | length of suspension cable | CRI | color rendering index |
| Ä | direct light distribution | | reflector degree selection | (K) | color temperature |
| X | direct/indirect light distribution | s s | super spot | (M) | lumen (luminous flux) |
| Y | indirect light distribution | * | lens | ₩ | efficacy (lumens per watt) |
| | asymmetric light distribution | 8 | lens pack | UGR | Unified Glare Rating (UGR) range from 5-40 |
| A | aura light distribution | 0 | shine ring | * | marine grade (AISI 316 stainless steel) |
| R | round wall or ceiling cut-out | 0 | integrated shine ring with diffuser | 30 | walk on |
| Z) | square wall or ceiling cut-out | | free individual colors 01-29 | ② | drive on |
| 4 | the supplied jig specifies the cutout dimensions | ē | individual colors: 00 (free of charge), 01-25 (extra charge) | DSC | Dark Sky Compliance |
| G +.→ | minimum distance (meters) lamp - object | ♦ | luminaire part to be colored (F1) | Ġ | Americans with Disabilities Act (less than 4" off the wall located between 27"-84" from floor) |
| $\hat{\pm}$ | recessed depth | | luminaire part to be colored (F2) | | lamp protected against explosion |
| | ceiling thickness in mm | | luminaire part to be colored (F3) | | blown glass using traditional methods by master glass blower |
| 1 | ceiling thickness selection | | luminaire part to be colored (F4) | () | acoustic material |
| | dimmable DP (phase), DV (0-10V), DD (dali), DS (step-dim) | • | luminaire part to be colored (F5) | | protection class I, protection insulation |
| | included or excluded LED driver/transformer/ control gear | • | color of 3-circuit adaptor | | protection class II, protection insulation |
| 8 | separately switchable | \odot | indirect diffuser | . (1) | ETL Certified to UL and CSA Standards |
| 9 | sensor | O | direct diffuser | շ (Մ) տ | UL Certified to UL and CSA Standards |
| | remote control | 1 | ball-proof (upon request) | (1) | CSA Certified to UL and CSA Standards |
| J | available upon request | 0 | accessory | Z) | Certified for North American Standards |

IP RATING

| IP20 | protected against ingress of solid bodies greater than 12.5mm (finger) |
|------|---|
| IP33 | protected against ingress of solid bodies greater than 2.5mm protected against sprays of water up to 60 degrees from the vertical (rain) |
| IP40 | protected against ingress of solid bodies greater than 1mm (wire) no protection against the ingress of moisture |
| IP43 | protected against ingress of solid bodies greater than 1mm (wire) protected against sprays of water up to 60 degrees from the vertical (rain) |
| IP44 | protected against ingress of solid bodies greater than 1mm (wire) protected against water splashed from all directions |
| IP54 | protected against limited ingress of dust (wet rooms/covered outdoor areas) protected against water splashed from all directions |
| IP65 | protected against ingress of dust protected against jets of water |
| IP66 | protected against ingress of dust protected against powerful jets of water or heavy seas |
| IP67 | protected against ingress of dust protected against immersion of water between 15cm - 1m for 30 minutes |
| IP68 | protected against ingress of dust protected against immersion of water under pressure for long periods |

IK RATING

| IK02 | protected against 0.2 joules impact (equivalent to 0.25kg mass dropped from 80mm above the surface) |
|------|---|
| ІКОЗ | protected against 0.35 joules impact (equivalent to 0.25kg mass dropped from 140mm above the surface) |
| IK04 | protected against 0.5 joules impact (equivalent to 0.25kg mass dropped from 200mm above the surface) |
| IK05 | protected against 0.7 joules impact (equivalent to 0.25kg mass dropped from 280mm above the surface) |
| IK06 | protected against 1 joules impact (equivalent to 0.25kg mass dropped from 400mm above the surface) |
| IK07 | protected against 2 joules impact (equivalent to 0.5kg mass dropped from 400mm above the surface) |
| IK08 | protected against 5 joules impact (equivalent to 1.7kg mass dropped from 300mm above the surface) |
| IK09 | protected against 10 joules impact (equivalent to 5.0kg mass dropped from 200mm above the surface) |

protected against 20 joules impact (equivalent to 5.0kg mass dropped from 400mm above the surface)

protected against 0.14 joules impact (equivalent to 0.25kg mass dropped from 56mm above the surface)